

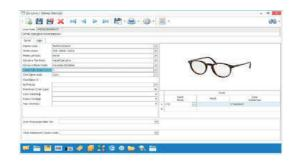
NEBIM V3 OPTICAL PRODUCT MANAGEMENT

Nebim V3 Optical Product Descriptions

"Identify and report the product cards of sunglasses / optical frame, optical glass, lens and other product groups specific to the optical industry by identifying them with specific optical product features within Nebim V3."

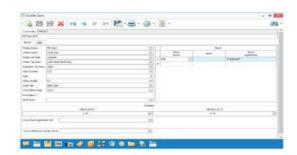
Optical Frame and Sunglasses Definitions

You can easily define all features of the frame and sunglasses such as brand, manufacturer code, material code, frame type, frame shape, Base Curv and special transaction code in the product car.



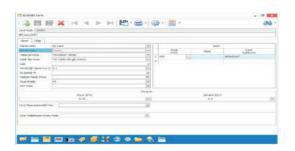
Optical Glass Definitions

You can define and report properties of optical glass products up to brand, manufacturer code, material code, focus type, coating type, diameter, glass index, stock glass / RX glass detail, Spherical and Cylindrical values.



Lens Definitions

You can define and report the properties of the lens product up to brand, manufacturer code, material code, focus type, coating type, diameter, water content, frequency of lens change, Spherical and Cylindrical values.

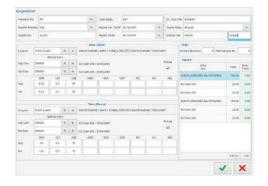




NEBIM V3 OPTICAL RETAIL

Prescription Entry

With the optical prescription function of Nebim V3; You can enter all prescription information such as protocol number, Insurance company, contributions shown according to the insurance company you are affiliated with, Frame type, Near distance information, SPH values. In this way, you can report the optical product prescriptions created in Nebim V3 to the center by printing them out in the recipe format and follow them.



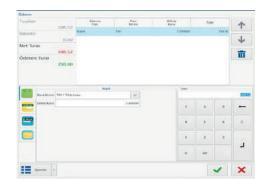
Order Transactions

You can create an order record with a single click over the receipts that are logged in, and you can complete the order entry process by receiving the deposit paid for this order.



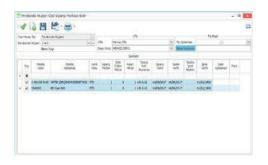
Order Deposit

Depending on the customer's prescription, You can take deposit based on the created optical order. You can create an invoice by deducting this deposit amount from the total amount during the conversion of the order into an invoice.



Sending the Order to the Lab

The customer orders received by the Center are sent to the Lab for processing. After the products are processed in the workshop, they are shipped back to the store and delivered to the customer. You can follow all these processes instantly on Nebim V3. Delivery and Invoicing The receipts that are entered in the order and completed in the workshop are transferred to the invoice screen with a single click, delivery and invoicing can be performed and you can collect the remaining payment amount.







Nebim V3 Optical Wholesale Processes

" Easily manage your import, wholesale buying and wholesale processes for optical products with Nebim V3 optical applications.."

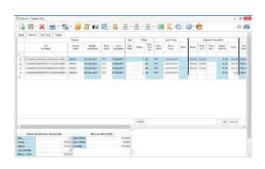
Import Processes

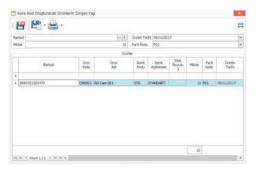
You can perform your ASN, delivery note and invoice transactions depending on your orders on the basis of import file number, and automatically distribute your import costs to the relevant import file. You can enter import file tracking, follow-up of import transactions depending on the import file, automatic reflection of import costs to the import file, reduced import in customs clearance, import a QR code in the waybill or invoice entry.




Wholesale Purchasing Processes

You can perform your direct purchase transactions quickly and practically by reading the dispatch and invoice transactions, the QR code barcodes coming from the suppliers, depending on your orders.









NEBIM V3 OPTIC REFERENCES







